



# UBAM - SNAM JAPAN EQUITY RESPONSIBLE

Class AC JPY (capitalisation share)

### Factsheet | February 2024

FUND CHARACTE	RISTICS
Legal form	UBAM is a Luxembourg SICAV (UCITS, Part I of the Luxembourg law of 17/12/2010)
Fund domicile	LUXEMBOURG
SFDR Classification	Art. 8
Currency	JPY
NAV	1988.00
Fund's AUM	JPY 2,769.55 mio
Track record since	28 September 2020
Minimum investment	-
Subscription	Daily
Redemption	Daily
Price publication	www.ubp.com
Management fee	1.50 %
Number of holdings	40
ISIN	LU1861468830
Telekurs	43014361

The benchmark is for information purposes only. The investment objective does not aim at replicating the benchmark.

UBJESAJ LX

TOPIX - RI - .IP

#### SPECIFIC RISKS

Bloomberg ticker

Counterparty risk, ESG and sustainability risk, liquidity risk Further information on the fund's potential risks can be found in the prospectus or in the Key Investor Information Documents or Key Information Documents available on www.ubp.com. Any capital invested may be at risk and investors may not get back some or all of their original capital.

	Fund	Index
ESG Quality Score	7.05	7.02
Environmental	5.80	5.67
Social	5.28	5.50
Governance	5.78	5.52
Weighted Average Carbon Intensity*	53.73	84.08

Source: @2022 MSCI ESG Research LLC - Reproduced by permission. The MSCI methodology, used to calculate the ESG quality score, was changed in April 2019. \*(tons C02e/\$M Sales)



#### ABOUT THE FUND

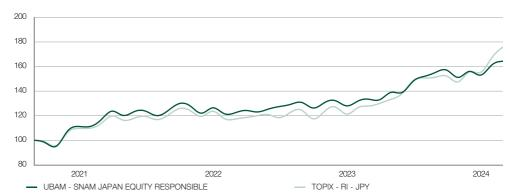
The Fund seeks to grow capital and generate income primarily by investing in Japanese equities.

The Fund is actively managed and relatively concentrated (typically containing 25-60 names) with low turn-over, investing mainly in securities denominated in Japanese Yen.

The Fund is focused primarily on the most ESG (Environmental, Social and Governance) conscious companies according to the investment manager's research.

A performance fee in reference to the Tokyo SE (TOPIX) Total Return Index is applied to some share classes (the "Benchmark"). The Benchmark is not representative of the Fund's risk profile and the portfolio's investments will deviate materially from the Benchmark.

#### PERFORMANCE EVOLUTION JPY (NET OF FEES)



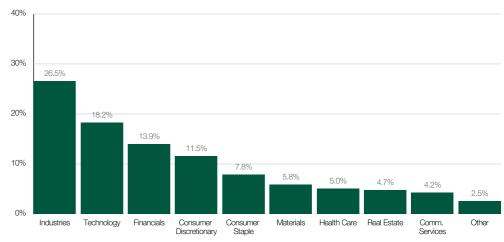
Performance over 10 years or since inception. Source of data: UBP. Exchange rate fluctuations can have a positive or a negative impact on performance. Past performance is not a reliable indicator of future results. The value of investments can fall as well as rise.

#### PERFORMANCE HISTORY JPY (NET OF FEES)

	February 2024	YTD	2023	2022	2021	2020	
UBAM - SNAM JAPAN EQUITY RESPONSIBLE	1.79 %	7.34 %	19.56 %	1.24 %	13.67 %	11.24 %	
TOPIX - RI - JPY	4.93 %	13.12 %	28.26 %	-2.45 %	12.74 %	9.67 %	
	3 months	6 months	1 year	3 years	5 years	10 Years	Since inception
UBAM - SNAM JAPAN EQUITY RESPONSIBLE	5.30 %	5.74 %	23.10 %	41.19 %			64.30 %
TOPIX - BI - JPY	12 87 %	16.01 %	37 64 %	54.38 %			74 99 %

Since launch. Source of data: UBP. Exchange rate fluctuations can have a positive or a negative impact on performance. Past performance is not a reliable indicator of future results. The value of investments can fall as well as rise. Past performance figures are stated in the currency of the share class and calculated with dividends reinvested; they are free of ongoing charges. The calculation does not take into account sales commissions and other fees, taxes and applicable costs to be paid by the investor. For example, with an investment of EUR 100, the actual investment would amount to EUR 99 in the case of an entrance fee of 1%. At investor level, additional costs may also be incurred (e. g. front-end load or custody fee charged by the financial intermedian).

#### SECTOR COMPARISON

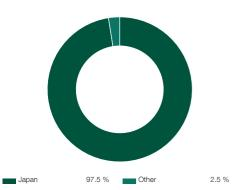


■ UBAM - SNAM JAPAN EQUITY RESPONSIBLE

Source of data: UBP

#### **UBAM - SNAM JAPAN EQUITY RESPONSIBLE**

## COUNTRY BREAKDOWN



MAIN HOLDINGS		
Asset	Sector	Fund weight
MITSUBISHI ESTATE LTD	Real Estate	4.7%
NIPPON TELEGRAPH AND TELEPHONE COR	Communication Services	4.2%
SUMITOMO MITSUI TRUST HOLDINGS INC	Financials	4.0%
DAI-ICHI LIFE HOLDINGS INC	Financials	4.0%
OBAYASHI CORP	Industrials	3.7%
NOMURA RESEARCH INSTITUTE LTD	Information Technology	3.6%
MURATA MANUFACTURING LTD	Information Technology	3.6%
SUMITOMO MITSUI FINANCIAL GROUP IN	Financials	3.3%
KIRIN HOLDINGS LTD	Consumer Staples	3.3%
SAWAI GROUP HOLDINGS LTD	Health Care	3.2%
		Source of data: UBP

#### PORTFOLIO COMPOSITION - MONTHLY EVOLUTION

Source of data: UBF

	February	January	December	November	October
Weight of the top ten holdings	37.57 %	37.55 %	37.99 %	37.42 %	38.85 %
Number of holdings	40	40	39	39	38
Large caps (> USD 10 billion)	59.65 %	59.38 %	59.36 %	56.92 %	56.46 %
Mid caps (USD 2-10 billion)	24.28 %	25.32 %	25.07 %	28.30 %	26.82 %
Small caps (< USD 2 billion)	16.07 %	15.30 %	15.58 %	14.78 %	16.72 %

Source of data: UBP

#### **ADMINISTRATION**

#### **Management Company**

UBP Asset Management (Europe) S.A., 287-289, route d'Arlon, L-1150 Luxembourg

#### General distributor, Swiss representative and Swiss paying agent

Union Bancaire Privée, UBP SA, 96-98 rue du Rhône, CH-1211 Geneva 1

### Administrative agent, registrar and transfer agent

CACEIS Bank Luxembourg Branch, 5, allée Scheffer, L-2520 Luxemboura

#### Custodian bank

BNP Paribas S.A. Luxembourg Branch 60 avenue J.F. Kennedy, L-1855 Luxembourg

Deloitte Audit S.à.r.I, 20 Boulevard de Kockelscheuer, L-1821 Luxembourg

#### Legal form

UBAM is a Luxembourg SICAV (UCITS, Part I of the Luxembourg law of 17/12/2010)

#### REGISTRATION AND DOCUMENTATION

#### Countries where Distribution is Authorised

Depending on the country, certain share classes may or may not be registered for public distribution. The registered share classes are recorded in a Key Investor Information Document (KIID). Investors are invited to inform themselves about the registered share classes or to request copies of the relevant KIIDs from the fund's headquarters, the general distributor (Union Bancaire Privée, UBP SA, Geneva), or from the local representative for their country.

Registered Office UBP Asset Management (Europe) S.A., 287-289, route d'Arlon, L-1150 Luxembourg

Representatives

Austria Erste Bank der Österreichischen Sparkassen AG, 21 Graben, A-1010 Wien

Caceis Belgium Fund Administration Service & Technology Network Belgium, Avenue du Port 86 C, b320, B-1000 Bruxelles Belgium

France Caceis Bank, 1-3, Place Valhubert, F-75206 Paris Cedex 13

State Street Bank S.p.A., con sede legale in Via Ferrante Aporti, 10, 20125 Milano Allfunds Bank S.A., via Santa Margherita 7, I-20121 Milano BNP, Paribas Securities Services, Succursale di Milano, con sede in Milano, Piazza Lina Bo Italy

Bardi, 3

Portugal BEST - Banco Electronico de Servico Total S.A., Praca Marquês de Pompal, no. 3 - 3° 1250 - 161 Lisboa

Singapore Union Bancaire Privee, UBP SA, Singapore Branch, Level 24, One Raffles Quay, South

Tower, Singapore 048583

Spain

Allfunds Banks S.a., 57 Nuria, E-28034 Madrid UBP Gestion Institutional S.A., Avenida Diagonal 520 2°, 2a-B, E-08006 Barcelona

Sweden Skandinaviska Enskilda Banken AB (PUBL) ("SEB"), 106 40 Stockholm Union Bancaire Privée, UBP SA, 96-98 rue du Rhône, CH-1211 Genève 1 Switzerland

United Kingdom Union Bancaire Privée, 26-37 Seymour Mews, London, W1H 6BN

OTHER COUNTRIES

#### **GLOSSARY**

#### Benchmark

Index used as basis for measuring the performance of an investment fund. Also called reference index or comparison index.

#### **Derivatives**

Derivatives are financial instruments whose prices depend on the price movements in a reference variable, known as the underlying. Underlying assets may be shares, equity indices, government bonds, currencies, interest rates, commodities like wheat and gold, or

also swaps. Derivative financial instruments may be unconditional forward transactions or they may be options. They are traded either on futures and options exchanges on standardised terms, or over-the-counter (OTC) on freely negotiated terms. Changes in the price of the underlying lead in certain situations to considerably higher price fluctuations in the derivative. Derivatives can be used to hedge against financial risks, to speculate on price changes (trading) or to take advantage of price differences between markets (arbitrage).

THIS IS A MARKETING DOCUMENT. It reflects the opinion of Union Bancaire Privée, UBP SA or any entity of the UBP Group (hereinafter "UBP") as of the date of issue. It is not intended for distribution, publication, or use in any jurisdiction where such distribution, publication, or use would be unlawful, nor is it directed at any person or entity at which it would be unlawful to direct

such a document.

This document has been made on a best-effort basis, is furnished for information purposes only and does not constitute an offer or a recommendation to purchase or sell any security, unless otherwise provided for in the present disclaimer. The opinions herein do not take into account individual investors' circumstances, objectives, or needs. Each investor must make his own independent decisions regarding any securities or financial instruments mentioned herein. Before entering into any transaction, each investor is urged to consider the suitability of the transaction

The information and analysis contained herein has been based on sources believed to be reliable. However, UBP does not guarantee its timeliness, accuracy, or completeness, nor does it accept any liability for any loss or damage resulting from its use. All information and opinions are subject to change without notice. **PAST PERFORMANCE IS NO GUARANTEE OF CURRENT OR FUTURE RETURNS.** This document has not been produced by UBP's financial analysts and is not to be considered as financial research. The investments mentioned herein

may be subject to risks that are difficult to quantify and to integrate into the valuation of investments.

The present document constitutes neither an offer nor a solicitation to subscribe for shares in the fund(s) or sub-fund(s) mentioned, in any jurisdiction where such an offer or solicitation would not be authorised, or to any person to whom it would be unlawful to make such an offer or solicitation. It does not replace the prospectus or any other legal documents that can be obtained free of charge from the registered office of the funds.

Any subscriptions not based on the fund's latest prospectus, KIID or annual or semi-annual reports shall not be acceptable. This document is confidential and intended only for the use of the person to whom it was delivered. This document may not be reproduced (in whole or in part) or delivered to any other person without the prior written approval of UBP. The Swiss representative and paying agent is Union Bancaire Privée, UBP SA, 96-98, rue du Rhône, P.O. Box 1320, 1211 Geneva 1, Switzerland (UBP). The prospectus, articles of association, KIID and annual reports may be obtained free of charge from UBP as well as from UBP Asset Management (Europe) SA, 287-289 route d'Arlon, 1150 Luxembourg, Grand

Duchy of Luxembourg.

In Switzerland, UBP is authorised and regulated by the Swiss Financial Market Supervisory Authority (FINMA); in the United Kingdom, it is authorised by the Prudential Regulation Authority (PRA)

### **UBAM - SNAM JAPAN EQUITY RESPONSIBLE**

and regulated by the Financial Conduct Authority (FCA).